

# Public Opinion Research Energy in Transition

Ontario Energy Network Toronto | June 15, 2018

© 2018 Copyright Innovative Research Group Inc.

# Methodology:



These are the results of several surveys that were conducted prior to and during the campaign, as well as immediately following the Ontario election.

While most of the results come from a series of online surveys, where appropriate we have also included the results of our ongoing monthly telephone surveys of 600 Ontario adults.

In all of these surveys, respondents are adult (18+) residents of Ontario who are eligible to vote. All samples are weighted by *age*, *region*, and *gender* to reflect the actual demographic composition of the adult population residing in Ontario [Statscan Census 2016].

#### Confidence

Please note that the Marketing Research and Intelligence Association prohibits statements about margins of sampling error or population estimates with regard to most online panels as they are not random probability samples.

The margin of error on our monthly telephone surveys is ±4%, 19 times out of 20.





# **The Liberal Campaign**



## The Liberals were hoping the numbers would improve when they were compared against the alternatives vs the perfect

 $\bigcirc$ 

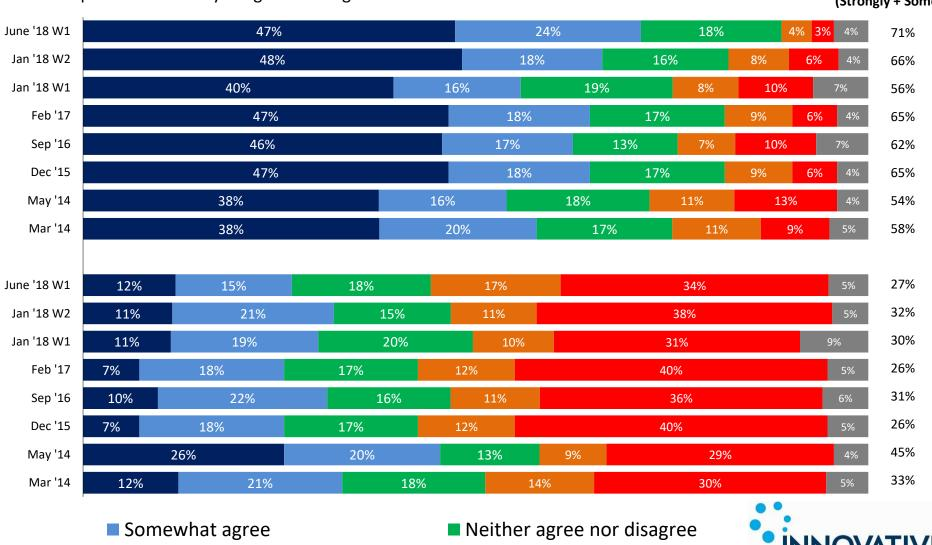
For each of the following statements please indicate if you agree or disagree?

**Total agree** (Strongly + Somewhat)

RESEARCH GROUP

#### It's time for a change in government here in Ontario

The Ontario Liberals have their problems, but they are still the best party to form government



Strongly agree Somewhat disagree

Strongly disagree

Don't know

## There was some evidence for hope as late as last fall, but by the budget, the Liberals had lost any benefit of the doubt



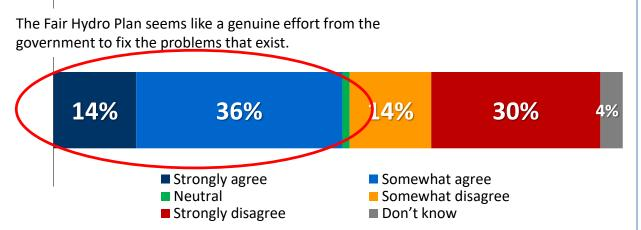
#### Fair Hydro Plan (September 2017)

Ontario Energy Association

I am going to read you a series of statements. For each, please tell me if you strongly agree, somewhat agree, somewhat disagree or strongly disagree.

The Fair Hydro Plan seems like a desperate ploy from the Ontario government to save their chances in the upcoming election.

45% 27% 13% 9% 5%



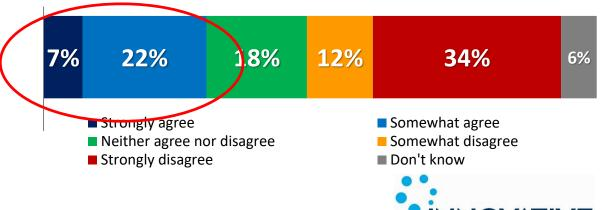
#### **Ontario budget (April 2018)**



People have expressed various opinions about the new provincial budget. Please indicate whether you agree or disagree with the following statements.

The Ontario budget seems like a desperate ploy from the Ontario government to save their chances in the upcoming election.

The Ontario budget seems like a genuine effort from the government to fix the problems that exist.



Source: Fair Hydro Plan numbers are from the September 2017 Ontario This Month telephone omnibus. Budget numbers are from the April 2018 Canada This Month online omnibus

RESEARCH GROUP



# The NDP Campaign



### It's not easy being orange ...



Thinking about politics in Ontario, generally speaking, do you usually think of yourself as a... [asked of all respondents]

29% 28% 17% 13% 7% 4% 2% une 18 Postelection May 17 AUE 0<sup>ct</sup> 17 Deciri 4e<sup>2</sup>,18 Mar 18 Not 18 MA Mar 18 MS une 18 MI Sep 10 APT 27 131,18 Not 18 M3 Decits Mar. 16 Jan 17 4eb 21 Marizi May 18 sep 1A AQ1.78 Marian 11, 17 ----Liberal ----Progressive Conservative ----NDP -----Green ----Something else ----None/Independent -----Don't know

RESEARCH GROUP

# For the NDP winning depends on clearly beating the PCs among the unaligned and a large number of Liberal defectors supporting them

#### 2014 Vote by Party ID

Party ID



And do you recall which party you voted for in the June 12th, 2014 Ontario provincial election? BY 2018 Party ID [asked of respondents who voted in 2014]

Column %	РС	NDP	Liberal	Green/ Other	Unaligned				
РС	80%	1%	4%	16%	25%				
NDP	6%	71%	5%	8%	21%				
Liberal	12%	23%	89%	30%	46%				
Green/ Other	2%	4%	2%	46%	8%				

#### 2018 Vote by Party ID



Thinking about the choices available in your riding, which party's candidate did you vote for? BY 2018 Party ID [asked of respondents who voted in 2018]

#### Party ID

2018 Vote	Column <sup>%</sup>	РС	NDP	Liberal	Green/ Other	Unaligned
	РС	81%	3%	12%	20%	34%
	NDP	9%	90%	42%	26%	37%
ZU	Liberal	6%	4%	43%	6%	15%
	Green/ Other	4%	4%	4%	48%	14%



PC

NDP

Liberal

Green/ Other

Unaligned (ID only)

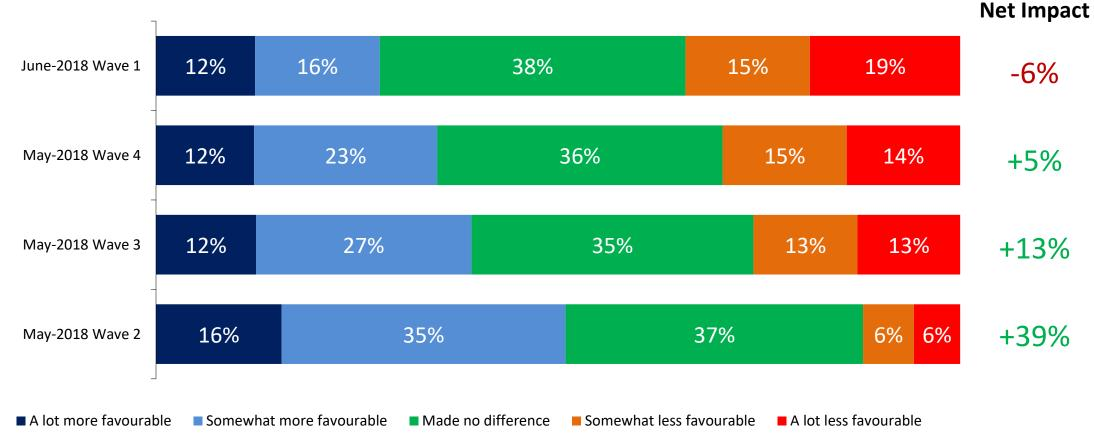




## Winds of public debate: Started high and positive but declined



Did what you read, see or hear leave you feeling a lot more favourable, somewhat more favourable, somewhat less favourable or a lot less favourable towards **Andrea Horwath and the Ontario NDP**, or did it make no difference?







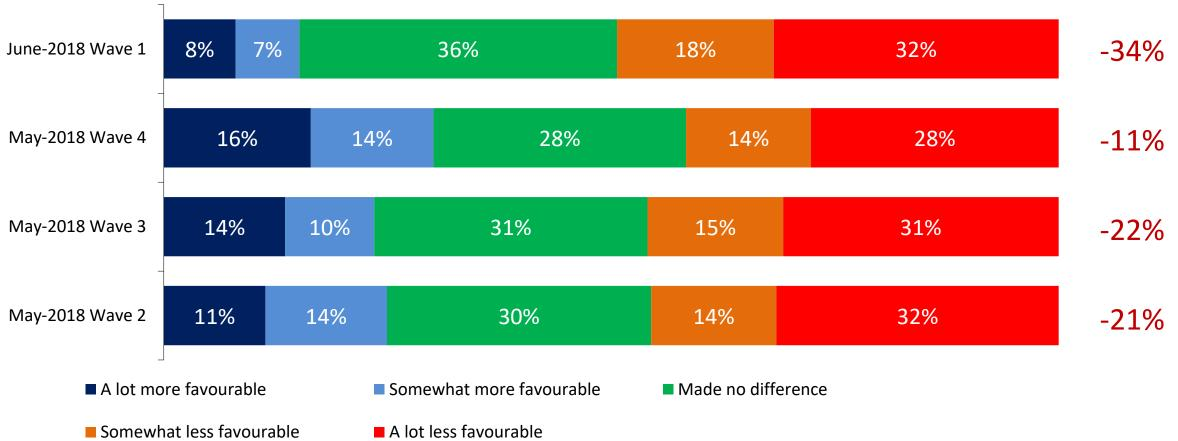
# The PC Campaign



## **R/S/H:** Winds of public debate were blowing against them



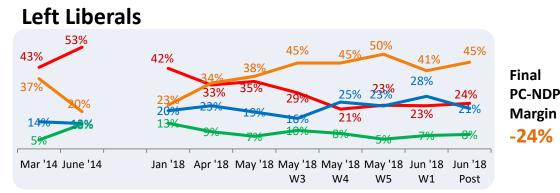
Did what you read, see or hear leave you feeling a lot more favourable, somewhat more favourable, somewhat less favourable or a lot less favourable towards **Doug Ford and the Ontario PCs**, or did it make no difference?





Net Impact

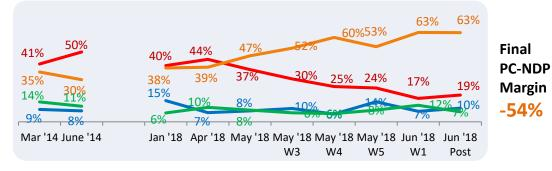
# The PCs had to remain competitive among Business Liberals and Thrifty Moderates



#### **Thrifty Moderates**



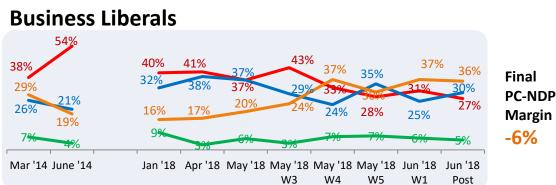
#### **Core Left**



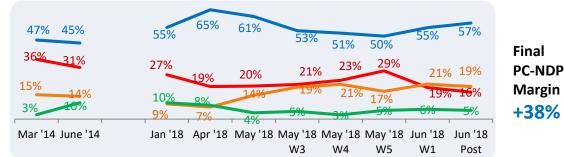
Decided vote:

Liberal

PC



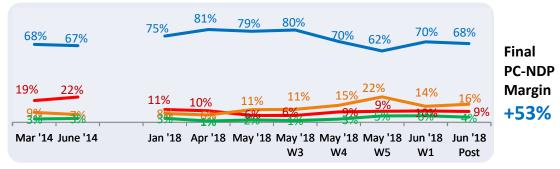
#### **Deferential Conservatives**



#### **Populist Conservatives**

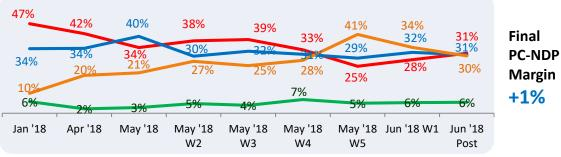
NDP

Green



# Holding the struggling middle groups was crucial to PC success in the face of a surging NDP

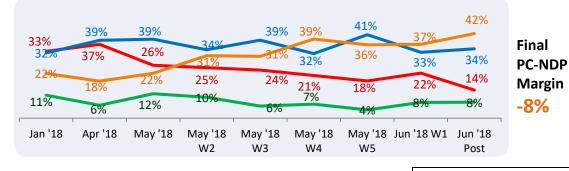
#### **Canadian Dream Achievers**



#### **Canadian Dream Moderate Strugglers**



Ambivalent

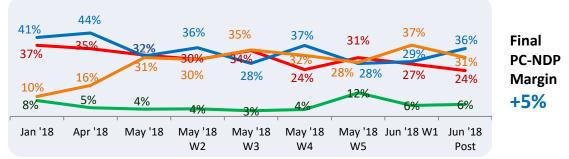


Decided vote:

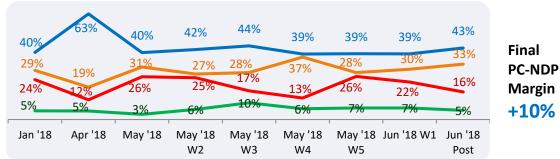
Liberal

PC

**Canadian Dream Hopefuls** 



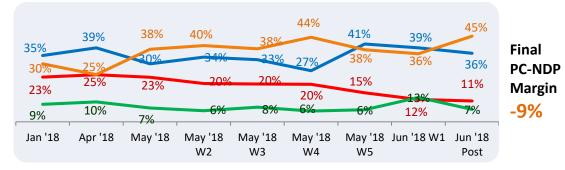
#### Canadian Dream Heavy Strugglers



#### Alienated

NDP

Green



13

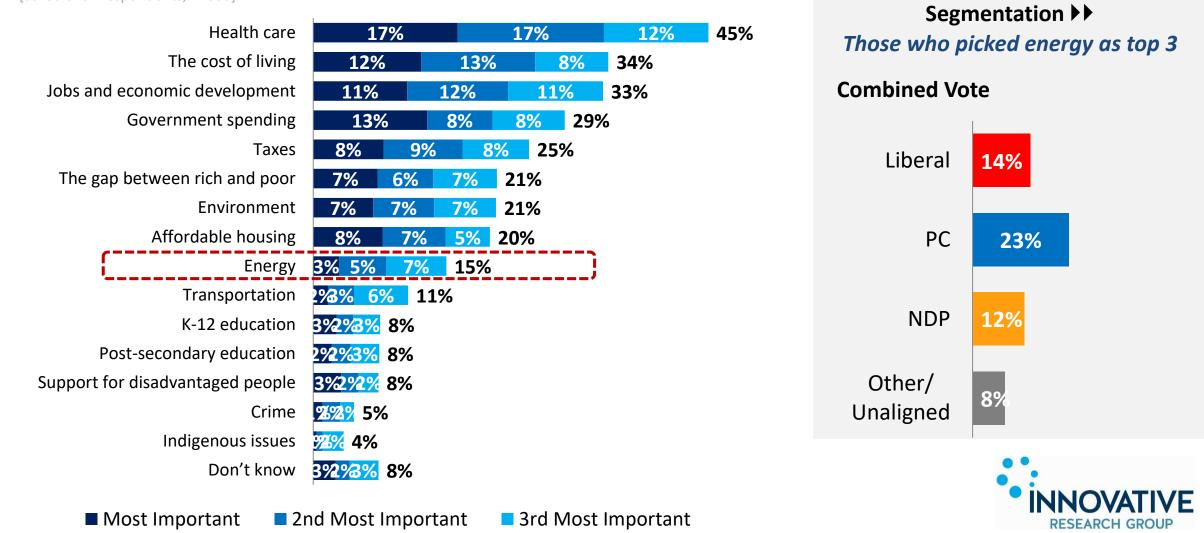
# **Connecting Energy and Politics**



# **Energy as an Issue:** Most of the issues tested are considered a higher priority than energy; PC voters much more concerned than others

Q

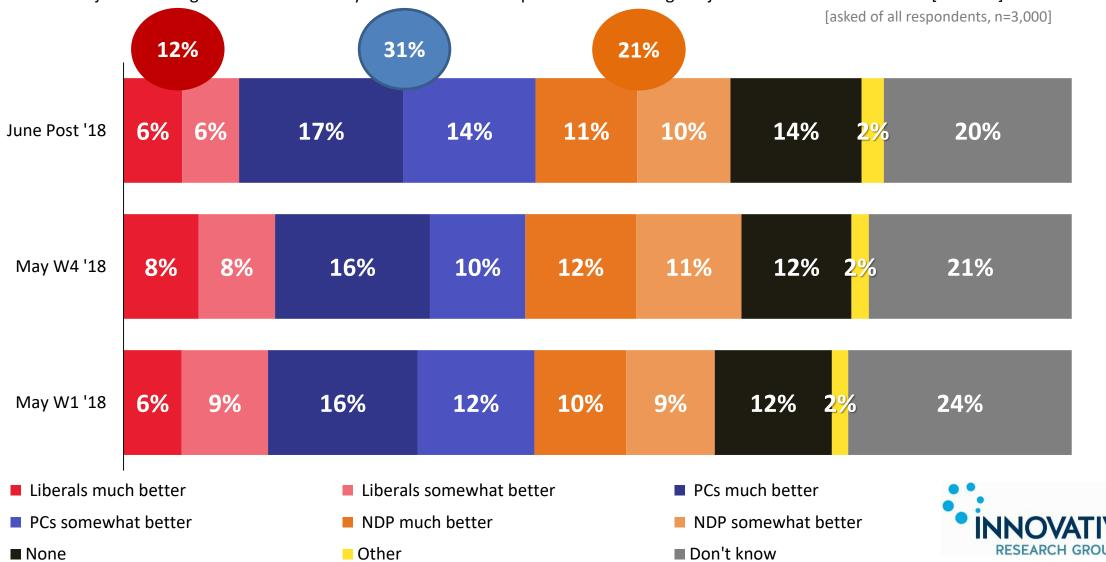
Below is a list of issues that provincial governments are required to address. Of course, not every issue can be the government's top priority. Please indicate which of the following is the MOST important issue in Ontario? [asked of all respondents; n=600]



# **Party Performance on Energy:** PCs and NDP made marginal gains on electricity post-election, at the expense of Liberals

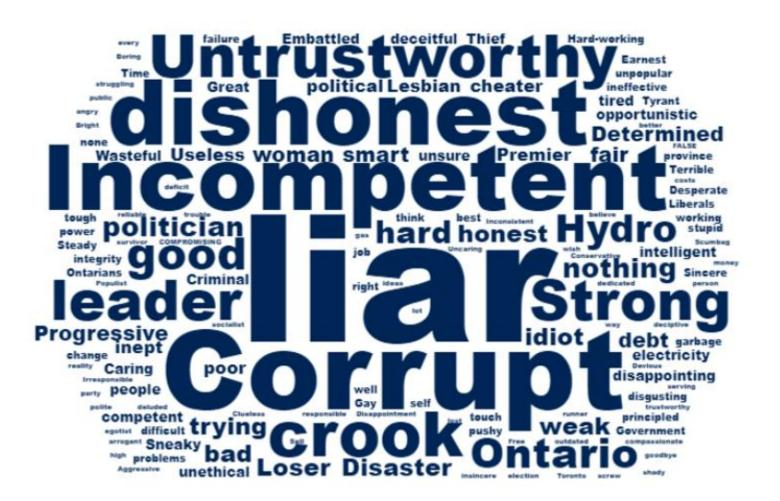


Now we are going to provide you with a list of issues. For each of these issues, please indicate which party you think would do a much better job or a somewhat better job of dealing with that issue or if you think none of the parties would do a good job on that issue. How about [ENERGY]...?



## **Biggest Impact of Energy was on Wynne's reputation**

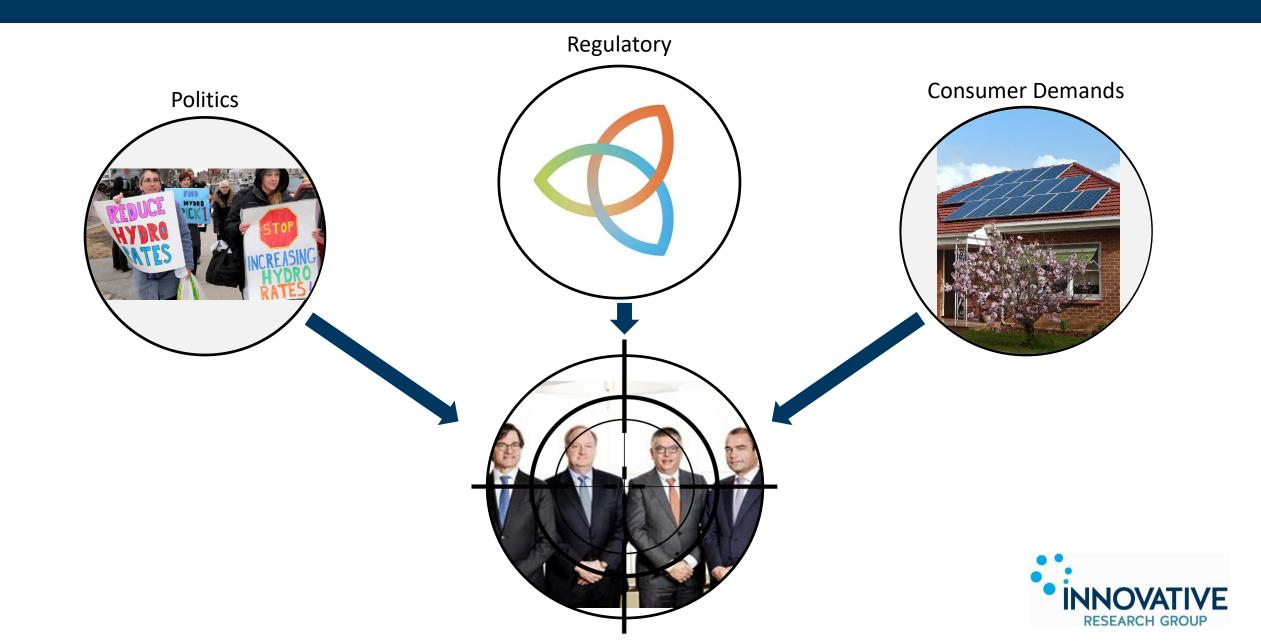
What is the first word that comes to mind when you think of Kathleen Wynne, leader of the Ontario Liberal Party [asked of all respondents, n=500; open-ended]





**NOTE:** Responses of "don't know" and those using inappropriate language have been removed from the word cloud. Words with a count of 1 have been removed.

## Politics is not the only challenge facing the sector





## **Building Understanding.**

Personalized research to connect you and your audiences.

#### **Greg Lyle**

President 416-642-6429 glyle@innovativeresearch.ca Innovative Research Group Inc. 56 The Esplanade, Suite 310 Toronto ON | M5E 1A7 www.innovativeresearch.ca

© Copyright 2018 Innovative Research Group Inc.