Innovative Research Group, Inc.

Vancouver :: Toronto :: Montreal www.innovativeresearch.ca



Dominion Institute

2008 Youth Election Study



Prepared for:

Dominion Institute

Methodology

Executive Summary

Results



Methodology

- These are the findings of an Innovative Research Group inc (INNOVATIVE) poll conducted by Uthink Online from September 10 to September 15, 2008. This online survey of 1000 Canadians between the ages of 18 and 25, was conducted on Uthink's Online national panel. The Uthink Online Panel is recruited from a wide variety of sources to reflect the age, gender, region and language characteristics of Canadians between the ages of 18 and 25 across the country. Each survey is administered to a series of randomly selected samples from the panel and weighted to ensure that the overall sample's composition reflects that of the actual Canadians between the ages of 18 and 25 according to Census data to provide results that are intended to approximate a probability sample. Uthink provides each panellist with an unique url in their invitation so that only invited panel members are able to complete the survey and every panel member can only complete one survey. An unweighted probability sample of this size, with a 100% response rate, would have an estimated margin of error of +/- 3.1 percentage points for the Canadian data 19 times out of 20.
- Please see regional breakdowns on the following page.
- Note: Graphs may not always total 100% due to rounding values rather than an error in data. Sums are added before
 rounding numbers.



Quota Description based on Stats Canada 2006

	Description	N
Quota 1	Quebec French	190
Quota 2	English Quebec	60
Quota 3	Ontario	380
Quota 4	West provinces	300
Quota 6	East provinces	70



Executive Summary

Voter turn out

- 'Will definitely vote' down from last election among young Canadians in the rest of Canada.
- Slight dip in Quebec of those that are definitely going to vote.
- Those that are voting are doing it because it is their responsibility and duty.
- Those that are unlikely to vote say it is because they do not know enough yet.



Executive Summary

Civic Education

- Young Canadians that discuss politics frequently at home are three times as likely to vote as those that never discuss politics at home.
- Young Canadians who feel that voting is their duty are twice as likely to vote than those that feel like voting is a choice.
- Young Canadians that took a course in high school that explained how the Canadian political system works are ten percent more likely to vote than those that didn't.



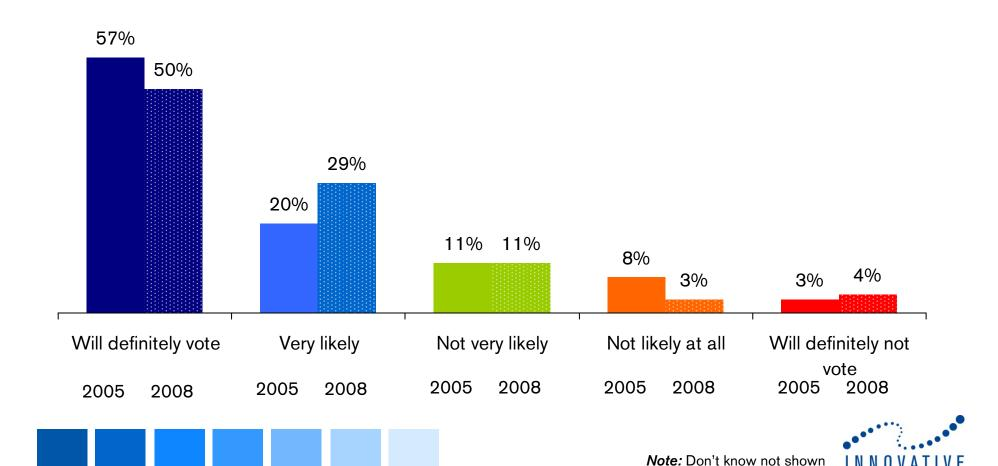
Voter Turnout



Likelihood to vote (Tracking)

Q

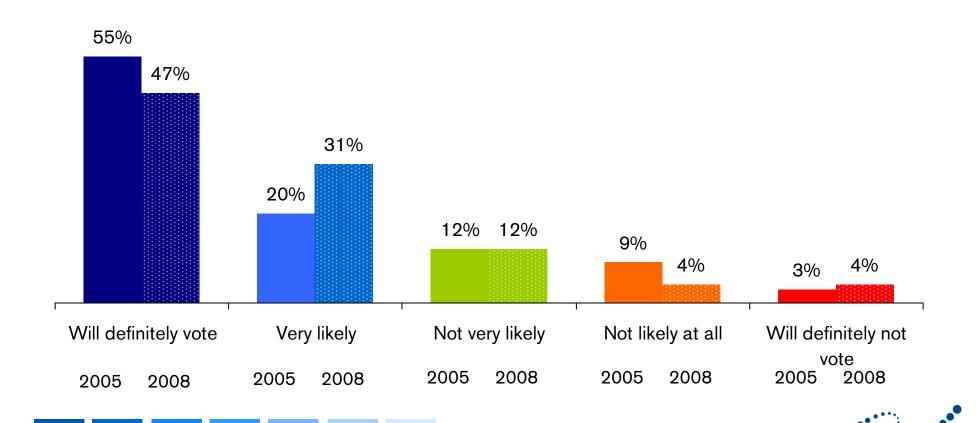
How likely is it that you will vote in the upcoming federal election?



Likelihood to vote - ROC (Tracking)

Q

How likely is it that you will vote in the upcoming federal election?

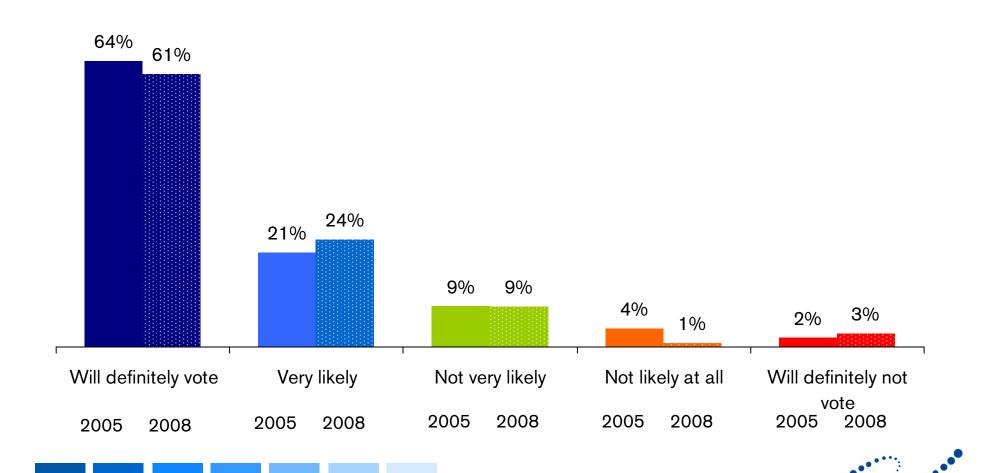


Note: Don't know not shown

Likelihood to vote - Quebec (Tracking)

Q

How likely is it that you will vote in the upcoming federal election?

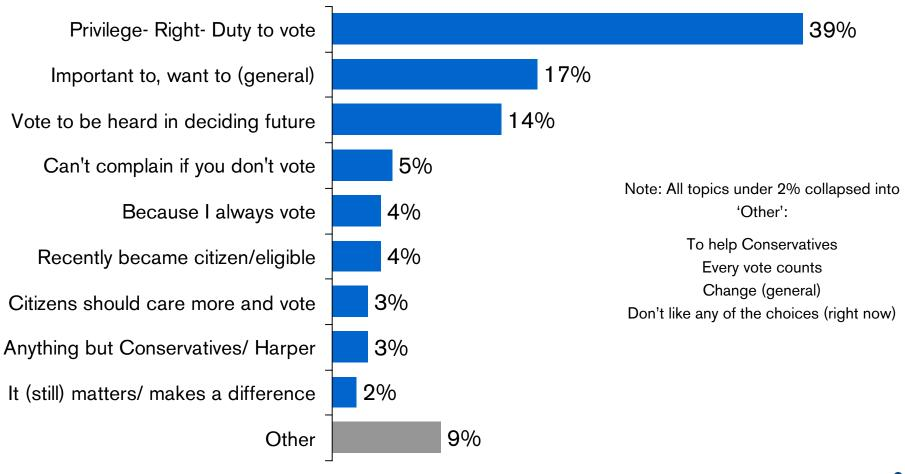


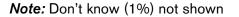
Note: Don't know not shown

Right/ duty to vote top reason to vote among those who will definitely vote



And why do you say that? N=499







Likely to vote Verbatims



And why do you say that? [Verbatims]

Privilege – Right – Duty to vote:

"I will vote because it is my duty as a citizen of a democracy."

"...previous generations fought for this right!"

Important, want to (general):

"It is important that every Canadian votes so that everyone is represented."

"Because it is important to vote, otherwise, why have a Democracy?"

Can't complain if you don't vote:

"If you don't vote you can't complain on who was elected or the issues they put in the forefront."

Vote to be heard in deciding future:

"Because I care about what happens in this country and this is my opportunity to influence that."

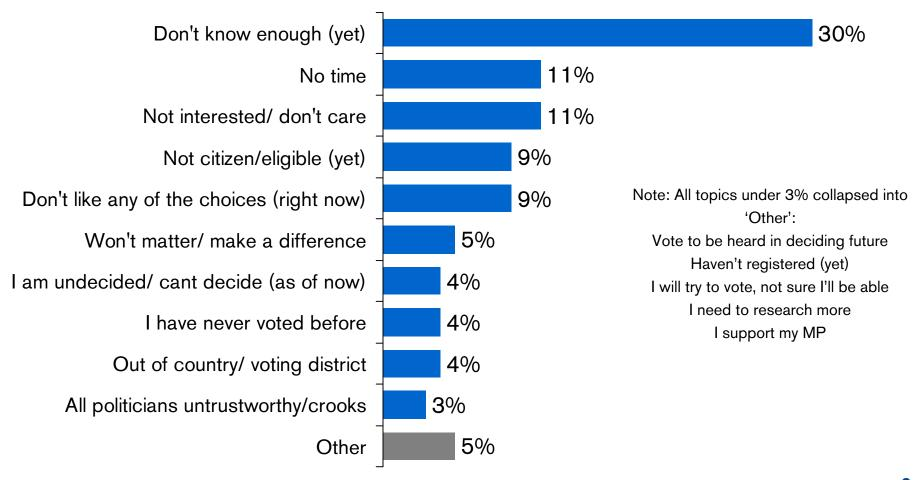
"I will vote because I like to have the choice in who will be running the country."



Don't know enough (yet) top reason for not likely, not at all likely to vote



And why do you say that? N=1001





Unlikely to vote Verbatims



And why do you say that? [Verbatims]

Don't know enough (yet):

"At this point I have not been paying attention enough to vote."

"I don't know much about it to have a qualified opinion." No time:

"Too busy with school."

"I don't feel like it after a full day."

Not interested/ don't care:

"Not interested in politics."

"I just don't care."

Not a citizen/eligible (yet):

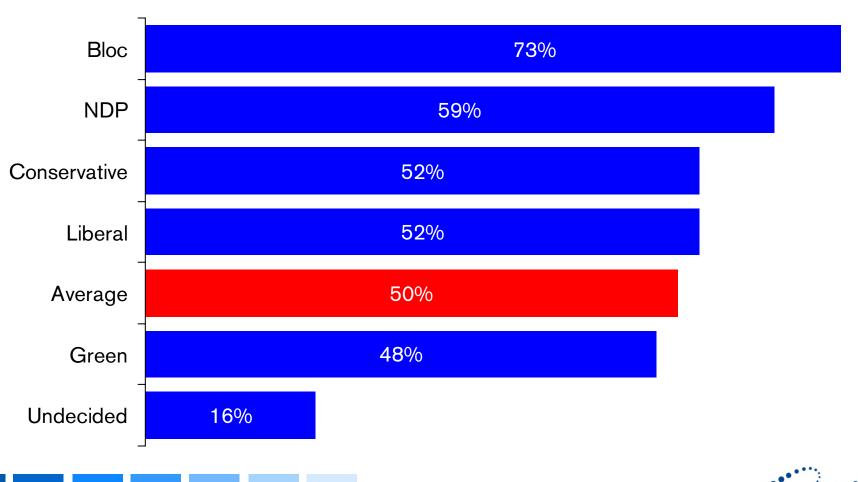
"I'm on a study visa."

"I'm not landed immigrant, can't vote yet."



Greens and undecideds least likely to vote

Q



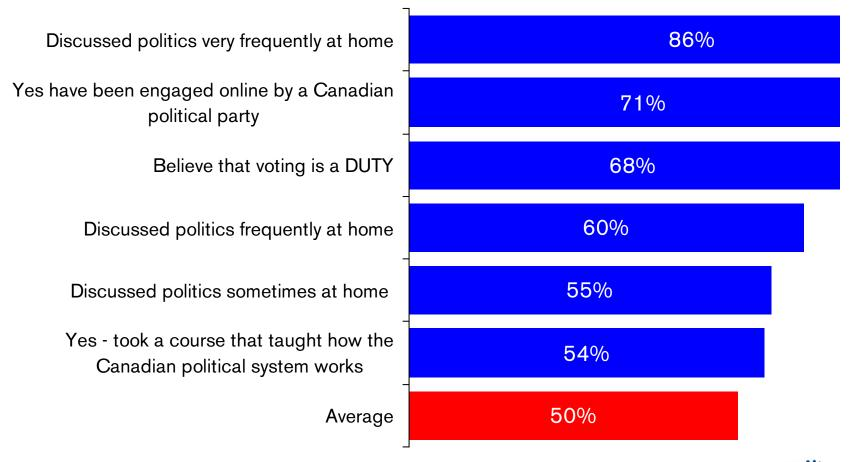


Civic Education



Discussion, engagement, understanding of the system and belief that voting is a duty makes youth more likely to vote

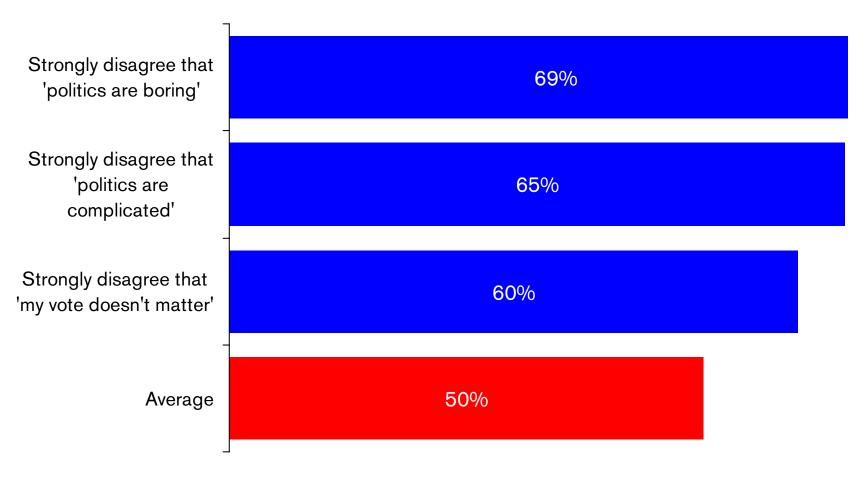






Youths that do not feel politically alienated are more likely to vote

Q

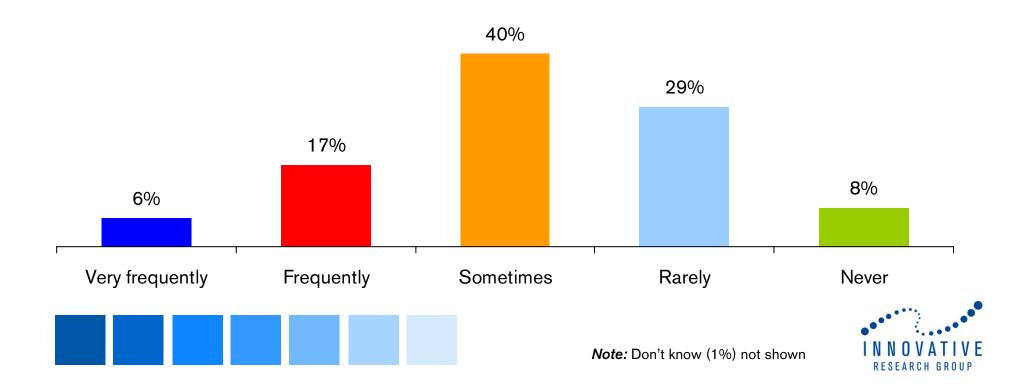




One in five young Canadians report 'frequently' discussing politics at home

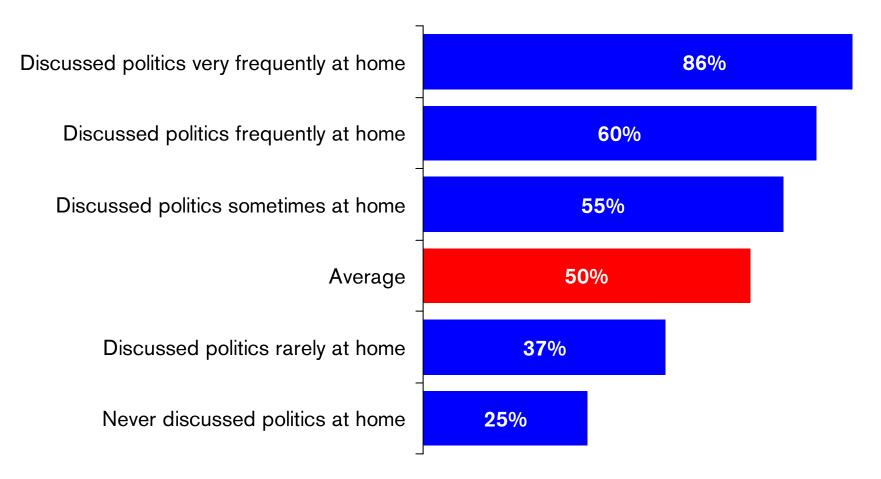
Q

In some households, politics is a common topic of discussion. In others, politics is rarely discussed. How often was politics discussed in your house growing up?



Those that discussed politics at home at least sometimes are more likely to vote than average

Q

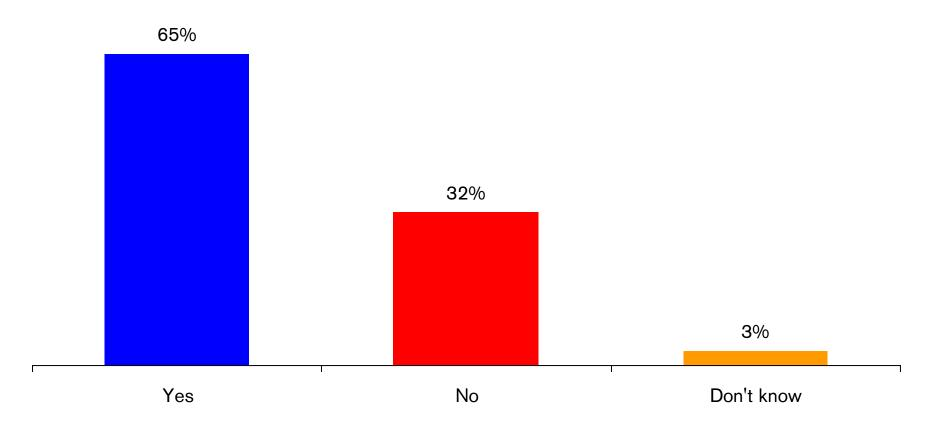




More than three in five educated at school about the Canadian political system

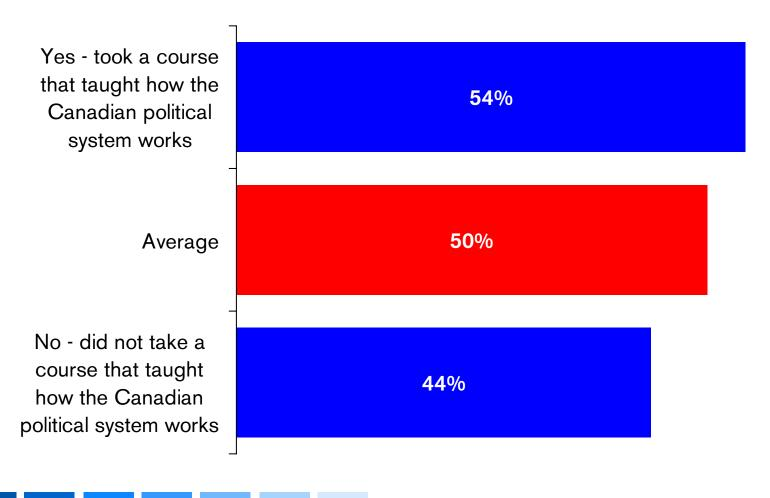


In high school, did you take a course that taught you how the Canadian political system works?





Those that took a civics course in highschool are ²² more likely to vote than average

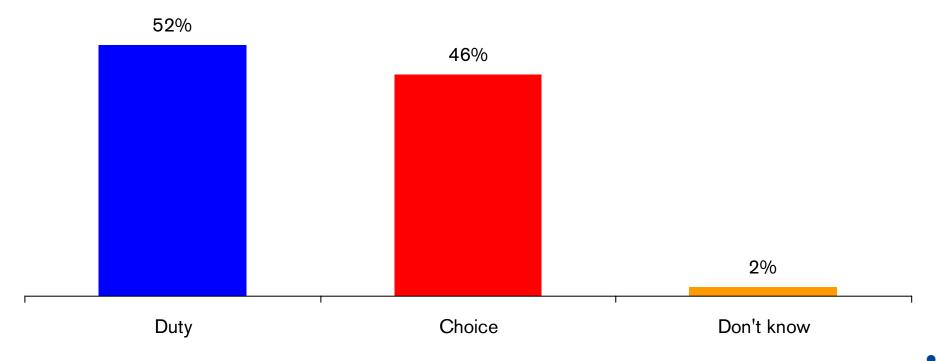




Majority see voting, first and foremost, as a 'duty'

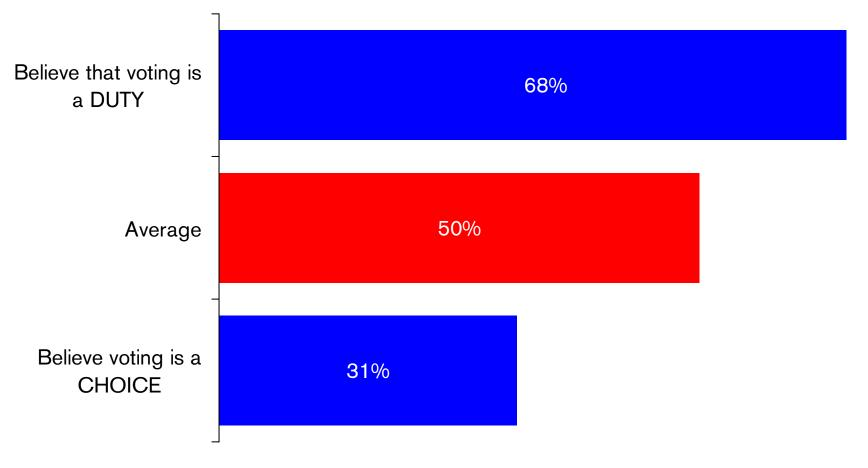
Q

Different people feel differently about voting. For some, voting is a **DUTY**. They feel they should vote in every election regardless of how they feel about the candidates and parties. For some, voting is a **CHOICE**. They feel free to vote or not to vote in an election depending on how they feel about the candidates and parties. For you personally, is voting FIRST and FOREMOST a:





Those that believe voting is a duty are more likely 24 to vote than average

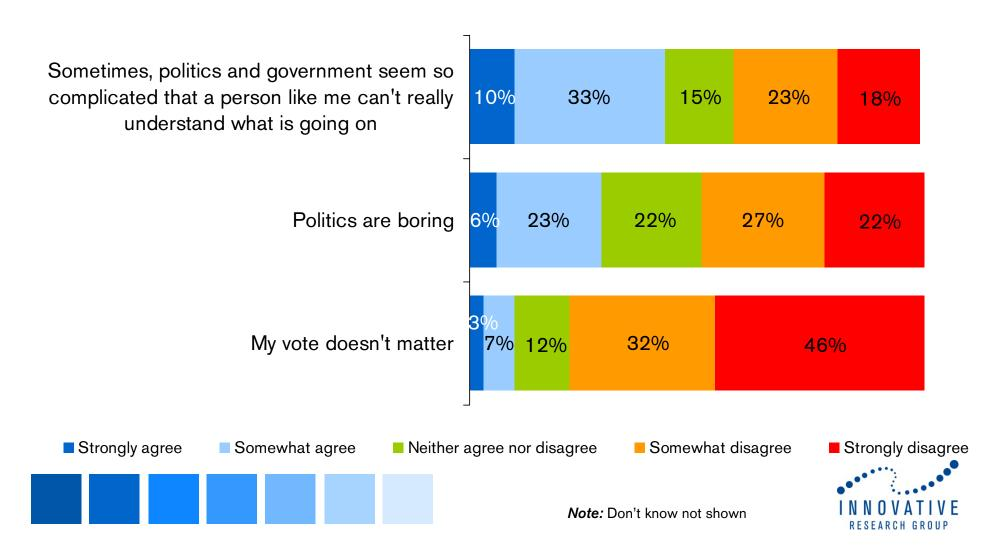




Half strongly disagree that their votes do not matter

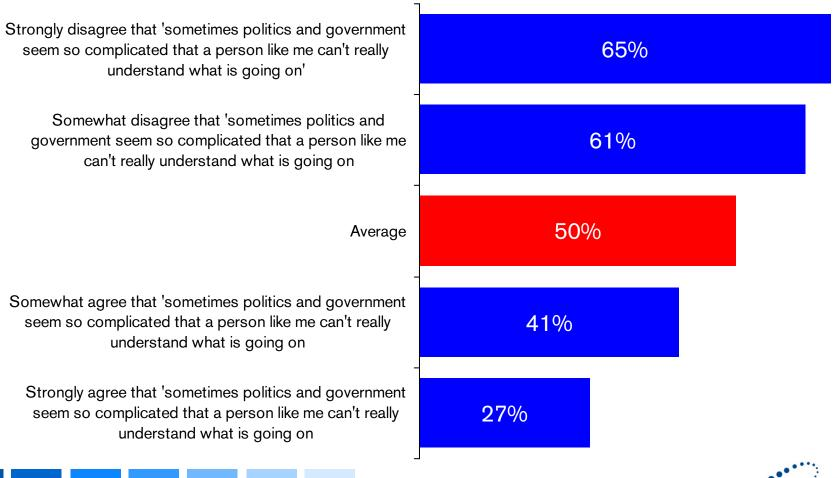


For each statement below, please indicate if you agree or disagree with each of the following statements.



Those that disagree that politics are too complicated are more likely to vote than average

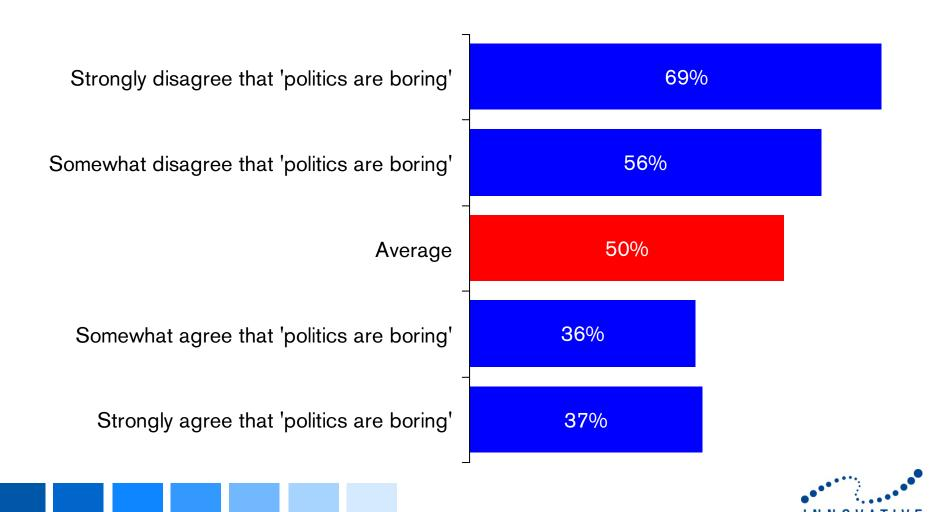






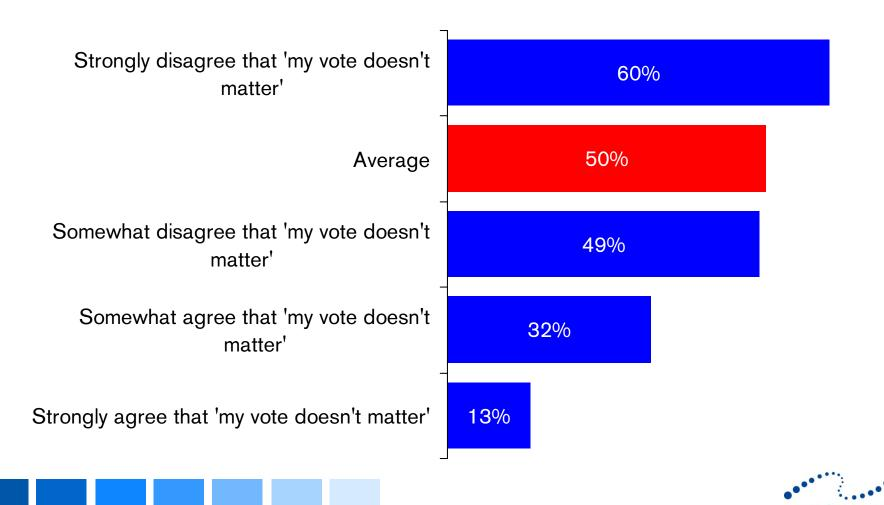
Those that disagree that politics are boring are more likely to vote than average





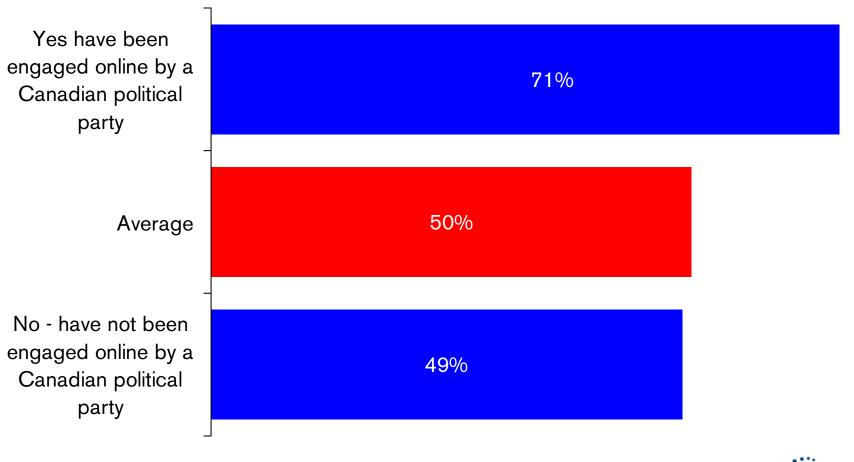
Those that strongly disagree their vote doesn't matter are more likely to vote than average





Those that have been engaged online by a political party are more likely to vote than average

Q







Greg Lyle

Managing Director

Direct: 416.642.6429

Email: glyle@innovativeresearch.ca

Kelley Molyneux

Consultant

Direct: 416.642.4130

Email: kmolyneux@innovativeresearch.ca

Toronto

350 Bay Street, 3rd Floor Toronto ON | M5H 2S6

Vancouver

1055 West Hastings, 3rd Floor Vancouver BC | V6E 2E9

Montreal

1010 Sherbrooke Street West, Suite 1800 Montreal QC | H3A 2R7

Innovative Research Group, Inc. | www.innovativeresearch.ca